

Troop 728 New Parent Information Guide 2024

BSA TROOP 728 - Oak Hills

A BSA Quality Unit Award Recipient

http://www.troop728.com/



Contents

1.	In	formation Summary4
2.	Ai	ms of Scouting and Methods5
	2.	1 Patrol Method5
3.	Oı	rganization6
	3.1	Troop Leadership and Patrol structure6
	3.2	Troop Committee6
	3.3	Venture Crew6
4.	N	Meetings7
	4.1	Troop Meetings7
	4.2	Patrol Meetings
	4.2	Patrol Leader Council
	4.3	Troop Committee Meetings
5.	ı	Uniforms and Equipment
	5.1	CLASS A UNIFORM
	5.2	CLASS B UNIFORM
	5.3	UNIFORM POOL
	5.4	UNIFORM PATCHES
	5.5	EquipmentS
	5.6	Ten Essentials
	5.7	General Outings
	5.8	Camping
6.0)	Activities and Outings
(6.1	Medical Forms11
(6.2	Trip permission Form
	6.3	Summer Camp
(6.4	Typical Year in the Life of a Troop 728 Scout11
7.0)	Awards and Recognition
	7.1	Rank Advancement
	7.2	Merit Badges



7.3	Other BSA awards and recognitions	13			
8.0	Communication	14			
8.1	Electronic Communication	14			
9.0	Fund Raising	15			
9.1	Scholarships	15			
9.2	Scout Account	15			
9.3	Fund Raising Activities	15			
10.0	Youth Protection	15			
11.0	Parent Involvement	16			
12.0	Service	17			
Appei	ndix A – Summary of Typical Campouts and Activities	18			
Appei	Appendix B – How to Get Started Checklist1				
Qu	estions?	20			



1. INFORMATION SUMMARY

MISSION - The mission of BSA Troop 728 is to provide opportunities for scouts to have a fun, challenging, supportive and exciting scouting experience.

ACHIEVING THE MISSION - Active, enthusiastic scouts supported by involved and supportive parents in an outdoor based *youth run program* that holds the scouts interest. We encourage the scouts to advance in rank so they have the skills to enjoy the opportunities presented, but not at the expense of fun.

Sponsor Oak Hills Christian Reformed Church

District Sunset Trail District, http://www.cpcbsa.org/districts/sunsettrail

Council Cascade Pacific Council, http://www.cpcbsa.org/

Meetings Troop meets Monday 7:00 PM to 8:30 PM at Oak Hills Church

Troop Size Over 75 scouts and more than 35 active adult leaders

Scoutmaster Mr. Pat Pisano, scoutmaster@troop728.com
Committee Chair Mr. Bryce Horine, committeechair@troop728.com

Costs Annual Dues – \$125 per year, includes Scout Life subscription

Summer Camp - ~ \$400 Fund raising can offset cost.

Outings – \$10-15 Food cost shared by each patrol plus Transportation

cost of ~\$10 per scout, depending on distance.

Most Troop costs can be supported by annual Christmas tree recycling

fundraising program.

Medical Forms Required annually and at registration for all adults and Scouts. A writable

pdf form is available.



2. Aims of Scouting and Methods

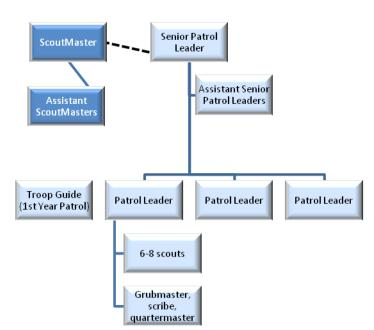
The Scouting program has three very specific objectives or "Aims of Scouting". These objectives or aims are *character development*, *citizenship*, and *fitness*. To accomplish these objectives there are eight methods used in the program. In alphabetical order they are -

Advancement Association with Adults Ideals Leadership Development

Patrols Scout Growth Outdoor Program Uniform

2.1 Patrol Method

In scouting, everything is done by Patrols. The patrol is the basic unit of scouting. The scouts in the troop are divided into small groups of 6-10 youth who make up a patrol. The scouts do all activities by Patrol. On campouts they sleep, work together, cook and eat by patrol. The patrol method is what distinguishes scouting from other your groups. The basic leadership structure is the bedrock of the scouting



program. The patrol is led by an elected patrol leader who is responsible for not only himself, but for the actions of his entire patrol. As a result do not expect the troop events to run perfectly. The scouts will work through and in the process gain invaluable leadership experience.



3. Organization

3.1 Troop Leadership and Patrol structure

The troop is organized to support the scout led troop. Though many times the meetings and outings may seem disorganized, the key is not to have the perfectly organized event. The key is to have a successful scout led event. The Senior Patrol Leader (SPL) leads the troop with the guidance from the Scoutmaster. The scouts are divided into Patrols. The SPL is an elected position and serves for a six month period. Patrol leaders are also elected by their patrols. Each patrol also has positions within it to assign responsibilities.

3.2 Troop Committee

The troop committee manages the business side of the troop. The committee consists of many adult volunteers filling in various defined responsibilities that keep the troop operating smoothly so the scouts have the best experience possible. The committee chair is leader of the

Some key terms and definitions

SM – Scoutmaster ASM – Assistant Scoutmaster

SPL – Senior Patrol Leader ASPL – Assistant Patrol Leader

PL – Patrol Leader PLC – Patrol Leader Council

committee and responsible for the committee members and troop business functions.

3.3 Venture Crew

The troop also sponsors an adventure crew, where older scouts have the option to go on more serious outings.



4. Meetings

4.1 Troop Meetings

Meetings The meetings are scheduled for the entire year, and are on the troop calendar

outing.

Attendance All scouts are encouraged to attend every meeting, though it is understood balancing

schedules with school, sports and other activities can sometimes be a challenge.

Facilitation The Troop meetings are planned by the Patrol Leader Council, and the Senior Patrol

Leader is responsible for leading the meeting.

Content The meeting agendas are structured and prepared by the scout's Patrol Leader Council.

They typically include:

Troop announcements (a good place for parents to get information)

Detailed Patrol planning for upcoming outing.

Work on achievements for the trail to first class rank advancement

Opportunities for SM conferences or Board of reviews

Meeting with merit badge counselors

4.2 Patrol Meetings

Meetings There are typically no separate patrol meetings. Most patrol meetings are held during

breakout sessions during the troop meetings or campouts.

Facilitation The Patrol meetings are led by the Patrol Leader, and supported with the troop guide

for the first year patrols.

4.2 Patrol Leader Council

Meeting The Patrol Leader Council (PLC) meets the Monday immediately following an outing and

also immediately prior to each Troop meeting.

Purpose The scout leadership team and patrol leader from each patrol meet to plan the month's

event and address any troop issues. Their meeting prior to the troop meeting is to make final organizational plans for that troop meeting. These meetings are only required if

the scoutis holding one of the leadership positions.

Facilitation The meeting is facilitated by the SPL and SM.

4.3 Troop Committee Meetings

Meeting The Troop Committee Meeting meets the Monday immediately following an outing, and

immediately after the PLC.

Purpose The committee meeting is used to coordinate the troop's ongoing operations, and assist

in the monthly planning process. This meeting is open to ALL adults, and attendance is

required for the assigned committee members.

Facilitation The meeting is facilitated by the Committee Chair.



5 Uniforms and Equipment

Each scout is required to have and wear a regulation Scout uniform. Adult leaders are encouraged to wear the adult Scout uniform. The troop will accept both the Class A and Class B uniforms as described below, depending on the activity involved.

All scouts are expected to wear their Class A uniforms to all Scout meetings and other sanctioned functions. <u>Class A uniforms are to be worn at the start of all outings</u>, so the scout should always arrive at the collection point in Class A uniform. Shirts are expected to be clean and tucked in.

5.1 CLASS A UNIFORM

The Class A uniform is the official Scout uniform. The troop requires that each Scout attend meetings in uniform. The Scouts tend to get the most use out of the short sleeve shirt.

Matching colored long sleeve t-shirts may be worn in non-official ceremonies. The required uniform and patches is as follows:

Required

- Need to purchase
 - BSA Scout Shirt (Short or Long Sleeve)
 - Patrol Patch
 - Cascade Pacific Council Shoulder Patch
- Proved by Troop
 - Neckerchief 728 and slide (Green/Gold)
 - Troop 728 Patch
 - Rank Patch
 - Patch of Scout leadership position if held by the scout
 - o Troop 728 Hat
 - Troop t-shirt

Suggested

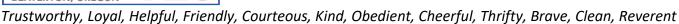
- BSA Scout Pants
- Merit Badge Sash (purchase after the first merit badge)
- BSA Scout Belt
- Arrow of Light Patch if earned in Cub Scouts
- Religion Knot if earned in Cub Scouts

The Scout Uniform

The uniform makes the Scout troop visible as a force for good and creates a positive youth image in the community. Wearing the uniform is an action that shows each Scout's commitment to the aims and purposes of Scouting. The uniform gives the Scout identity in a world brotherhood of youth who believe in the same ideals.

The official scout uniform, patches and other items can be purchased at the following locations.

- **BSA Nor'West National Scout Shop,** 2145 SW Naito Pkwy, Portland, OR 97201. Same location as the CPCBSA service center. http://www.cpcbsa.org/about-us/scout-shop
- LaHaie's Jackets, 277 E. Main St., Hillsboro, OR 97123, 503-648-2341
- BSA official online store at www.scoutstuff.org





5.2 CLASS B UNIFORM

The Class B uniform is an official troop T-shirt provided to the Scouts each year immediately prior to summer camp. The Class B uniform can be worn on outings and to summer meetings. The cost of the troop T-shirt is included in the annual dues.

5.3 UNIFORM POOL

There is a small pool of used uniforms for our use. The pool works when scouts donate or exchange uniforms that they have outgrown. Contact the Scoutmaster who will put you in contact with the current Uniform Pool Coordinator for information on the available clothing.

5.4 UNIFORM PATCHES

Each Scout is responsible for having the patches sewed on to the uniform in the proper manner. This is a great opportunity to teach your scout how to sew. To assist in the placement of patches, the Scout/Venture Scout Uniform Inspection Sheet is available at the scout shop. Or Google "BSA uniform patch placement" and you will find multiple sources showing the proper placement of the patches for both the short and long sleeve shirts.

Patches are also of great interest to collectors and are provided to the Scouts at camporees and other special activities. Care in saving the patches that the Scout receives throughout his scouting career will provide the Scout with many memories.

5.5 Equipment

If you and your Scout do not have camping gear, do not worry and don't feel like you need to buy it all at once. More experienced Scouts and adults can provide plenty of solid advice on what you really need and the best sources. This is an area where it pays to wait for sales, and to pay close attention to details about equipment capabilities and quality. Inexpensive is not necessarily a bargain, and expensive is not necessarily high quality. You and your Scout absolutely will need foul weather clothing and boots to keep warm and dry. It rains or snows on more outings and campouts than not.

5.6 Ten Essentials

Every scout is expected to always have the ten essentials with him during any scout outdoor activity.

The scout basic essentials [Page 238-239 in Handbook] are the following.

			_
1.	D	:ketk	:
	יווע	K OTK	mira

6. First-aid kit

2. Rain Gear

7. Sun protection

3. Trail food

8. Map and Compass

4. Flashlight

9. Matches and fire starters

5. Extra clothing appropriate for the activity

10. Water bottle

Other essentials (Whistle, insect repellent) may be recommended based on destination and length of activity.



5.7 General Outings

There are many different outings during the year. The main purpose is for the scouts to learn, lead and have fun. It is difficult for them to focus if they are wet, tired and cold. Since we live in a damp cool environment there are three key items that are highly recommended.

Water proof hiking boots, breathable rain gear (no ponchos!), and a light weight day pack.

5.8 Camping

The patrols camp and eat together as a unit. The Troop provides Patrol boxes equipped with stove, lantern, and propane. Each Patrol provides other pots and utensils needed, as most of these are handed down with the patrol box each year a few items are usually needed. The patrol also provides all food and other consumables to store, prepare and eat their meals. There are a number of Troop Dutch ovens available for use.

The individual scout's equipment is typically built up over time however to get started there are a few key items recommended beyond the 10 essentials. They are a Sleeping bag and mattress pad (backing type), <u>water proof</u> hiking boots, <u>waterproof and breathable</u> rain gear (jacket and pants), and a day pack.

Next recommendations would be - backpack, tent (one for two scouts, many scouts already have tents and we require that they buddy up during the trips). A packing list is available on the troop web page.

Items <u>not</u> allowed: Aerosol spray cans, fixed open knife, phones (can be used for alarms and cameras)



6.0 Activities and Outings

6.1 Medical Forms

Required annually and at registration for all adults and Scouts. The medical forms consist of four parts (A, B, C and D). Parts A and B can be filled out by a parent and are required for any outing that lasts less than 72 consecutive hours. Part C requires a doctor's signature and is required for any outing lasting more than 72 consecutive hours. Part D is required for high adventure outings. See http://www.scouting.org/scoutsource/HealthandSafety/ahmr.aspx for more information.

6.2 Trip permission Form

Required for all outings, must be filled out by parents. Writable pdf version available.

6.3 Summer Camp

Each scout prior to camp must pay the cost of summer camp. The cost of one week in an incouncil camp is \$400, and a down payment is required in the spring for registration. A deposit is required by the troop to hold a campsite and the time up to two years in advance to the camp. The scout can use the money that has accumulated in his scout account during the year to offset the cost of summer camp.

6.4 Typical Year in the Life of a Troop 728 Scout

There are many activities during the year of a scout in Troop 728. Appendix B shows a calendar for a typical year, and the actual calendar can be found at www.troop728.com Many of the activities are around service projects, campouts, merit badges and individual patrol outings. There is no lack of opportunity for to have Scouting as part of your scout's schedule



7.0 Awards and Recognition

Scouts are expected to take responsibility for their own rank advancement and merit badge activities. The Troop creates opportunities to achieve rank and merit badge requirements, but it is up to your Scout to take advantage of them. That said, you should feel comfortable in giving your Scout guidance, and even a little prodding. Participation in campouts is vital for rank advancement, as a large portion of early rank advancement is related to outdoor skills.

7.1 Rank Advancement

There are a total of seven rank advancements in Scouts.

- Scout
- Tenderfoot
- Second Class
- First Class
- Star
- Life
- Eagle

The first step on the journey to eagle is the rank of Scout. The requirements are outlined in the scout hand book. This is the one advancement that requires parent involvement in requirement #9, 'Complete Pamphlet exercises'. It takes less than 30 minutes and is the one requirement that must be completed with a parent. Each rank advancement requirements can be found in the back of the Scout handbook.

Parent involvement in rank advancement is different than in cub scouts. A scout's parent can <u>NOT</u> sign off for any of the requirements for their own child. Other registered adults of the troop must verify the scout meets the minimum requirements outlined. Again, this is a great opportunity for scouts to take responsibility, work with other members of his troop, and build lifelong skills.

Advancement is an important part of Scouting. Trail to First Class (TTFC) is a key time in a Scout's progress and staying involved. The Troop program is designed to enable an incoming Scout to have the opportunity to advance and achieve a couple ranks in their first year of scouting, but advancement depends on the individual Scout. Advancement activities are integrated into Troop meetings and campouts.

Scouts can and typically do work on the Scout, Tenderfoot, Second Class and First Class ranks at the same time. Unlike Cub Scouts they work on advancement at their own pace.

For each advancement rank the final stage is a Scoutmaster conference and a Board of Review. For both requirements, the scout is required to schedule the conference or review with the Scoutmaster or ASM. A Board of Review takes place each time a scout advances to a higher



rank. All trained parents are qualified to serve on a Board of Review. This is a time for the scout to discuss his accomplishments, next goals and how the troop and patrol are functioning.

7.2 Merit Badges

There are 138 different merit badges in many different fields. For a full list go to https://www.scouting.org/skills/merit-badges/

A scout must earn 21 total merit badges to achieve the rank of Eagle. Of these there are 14 that are required. The scout can pick the other 7 and choose which to explore and have fun learning new skills, or demonstrating and refining areas of current skill.

The best opportunity to earn merit badges come at summer camp. Where the scouts can pick from a list of options, and spend the week with other scouts working on the requirements. Not all badges started at camp can be finished, but it is a great way to get large portions completed.

Like all other things in the troop, the merit badges are the responsibility for the scouts to initiate, track, and complete. For each merit badge the scout must make sure a blue card is filled out by the appropriate individuals. As parents we are encouraged to guide and inquire as to their progress, as the scouts have many distractions outside of scouts.

7.3 Other BSA awards and recognitions

Scouts provide many other opportunities to earn recognition for service, accomplishment and participation the scouts achieve. These can be found on the council and national websites.



8.0 Communication

Communication is vital to the success of each Scout patrol and the entire Troop. There are many outings and activities with a troop our size. These provide a wide range or opportunities for the scouts to learn and have fun while building life-long skills. Each troop meeting starts with announcements, parents and scouts take turns verbally communication key items on outings, activities and troop business. Many parents hang out just to hear what is happening.

When your scout has a patrol leadership position, they must either attend the weekly PLC meeting or designate another patrol member attend in their place. Information critical to the smooth functioning of the entire troop is discussed and passed down to the patrols at the Patrol Leaders Council (PLC), held immediately before each Troop meeting.

8.1 Electronic Communication

Email is one of the Troop's primary communication tools. Often important information comes out the day before or even the day of a Troop meeting or outing. While Troop 728 is a "scout run troop," it's a good idea to have a parent as well as the Scout on email distribution, if you have separate email addresses.

The troop website http://www.troop728.com/ is also key to our communication program. The website is full of critical information and links;

- Annual Calendar
- Forms
- Contact information

- Advancement information
- Photos from outings.

We are always updating information, so it is recommended that you book mark the site for easy reference.

Another great site for information is the Cascade Pacific Council website www.cpcbsa.org here you can find loads of information on activities in the region and nationally. It also has links to other key information on scouting.



9.0 Fund Raising

For any organization to function we rely on funds from various sources. Beyond the basic functions to keep the troop operating, there are many opportunities that the scouts will be involved in that require funding. The troop provides several opportunities through the year for scouts to raise money to support their own activities.

Scholarships

Scholarships are available from the Troop and through the BSA Council office for summer camp and to assist in the cost of the annual dues for scouts that have a financial need. A parent should contact either the Scoutmaster or the Committee Chair to discuss opportunities for these scholarships.

Scout Account

Each scout has a Scout Account with the Troop. This is where the money that the scout earns through the year is kept for him to apply towards activities and equipment.

Fund Raising Activities

Fundraisers offer the scouts opportunities to earn money for their Scout Accounts and pay for some or all of their activities, as well as to build fellowship within their patrols and the troop. The monetary success of the troop is directly related to the effort that is made by the scouts. Prior to each of the fund raising efforts, the Troop Committee will set the criteria for the portion of the funds obtained by each scout that will go to a dedicated account in the scout's name. This money can then be used for summer camp and other activities related to scouting.

There are three primary fund raising efforts for the troop each year. Other fund raising activities occur as opportunities arise.

Christmas Tree Recycling

The Annual Christmas Tree Recycling is our troop's only fund raising effort. Scouts and parents are expected to participate as patrols to hand out fliers and work during the tree collection days. The net collected funds are typically split evenly between the troop (for operating expenses) and the scouts who work during the event.

11.0 Youth Protection

The BSA and the troop take the safety of your scout as a priority. As a result the BSA has a world class youth protection program that is a required training for all active adults in the troop. As an adult leader you are required to have your youth protection training up to date and is verified before each outing.





12.0 Parent Involvement

Though the troop is scout led through the Patrol Method, the smooth operations of the troop and the opportunities for the scouts are there as a result of a high engagement of our parent volunteers. There are plenty of opportunities to get involved as a family (and not just the dads)! The scouts who do the best in scouting are the ones whose families participate with them from the start. If possible, attend as many campouts as you can the first few years. This includes Summer Camp. Summer Camp is often the longest time a scout has spent away from his family, and your presence can really help your scout get the most out of the camp and scouting experience.

If you want to participate in other ways, help with coaching and training the scouts as an Assistant Scout Master (ASM) in your patrol and at the troop meetings. Help with fund raising events, troop activities, or participate as a Committee Member. Adult participation is critical to the success of our Troop. Troop 728 requires a minimum of three registered adults to join with each Den that crosses over. Two as Assistant Scoutmasters, and one as a Committee Member. Most adults find that they have a great time and enjoy the camaraderie. We had 75 scouts and 35 adults attend summer camp last summer. It is common to have a 1:3 adult: scout ratio on campouts. You don't need to have any experience to participate! The BSA organization holds classes several times each year, and the current ASM's are very willing to pass along their experience to the new adults in the troop.

Make a point to attend as many Troop meetings as possible. We always need parents to sign off scouts on their Trail to First Class requirements, or to participate on a Board of Review (min. 3 adults). All registered parents are qualified to serve on a Board of Review, and to sign off Trail to First Class requirements. Troop 728 has a rule that no parent may sign off his/her own scout on any requirement. Hence, the need for parents to attend troop meetings to be available for scouts who need sign-offs.

Each parent has expertise to offer the Troop. Most parents are qualified to act as a merit badge counselor in a handful of merit badges. Chances are several badges directly relate to your profession, special training you've received, or lifelong hobbies. Check the list of badges, and sign up as a counselor. Then, if/when you feel so inclined, offer to hold a merit badge clinic for the scouts.

Another opportunity could be working on the troop committee. There are frequently positions needing to be filled. Jump in and offer your services.

It is important to take BSA training to understand our program and goals for our scouts. There are two types of training offered; District/Council and troop training. District/Council training is mainly offered in the spring, while troop training is presented as part of our program. Copies of the District/Council training are included with this packet.

As our first priority is to make sure every scout has a safe and fun experience. All registered adults are required to take the National Youth Protection training every two years. Anyone attending an overnight outing must be registered.



13.0 Service

Community service is a crucial part of the scout experience and a requirement for many of the rank advancements and other awards. There is a log in the back of the scout's handbook to record all service hours.



Appendix A - Summary of Typical Campouts and Activities

Month	Outing	Comments
September	Timothy Lake	Canoeing
October	Campout	Ape Caves, Silver falls
October	Webelos Woods	Leadership scouts and Webelos
November	Camp Meriwether/Clark	Boating, Crabbing, dessert cook-off
December	Christmas Party	Swimming, All-night gaming
January	Christmas Tree Recycling	Fundraising
February	Ski Day	A day on the slopes
February	Nanitch Snow lodge	All ages, lodge camping, sledding, snow shoeing
March	Greider Lodge Camp	First outing for new Scouts, Focus on TTFC requirements
April	Eagle Fern	First tent camping for new Scouts, TTFC
May	District Camporee	All ages, including Webelos
June	Beginning backpacking	All ages, beginning backpacking
July	Summer Camp	4 year rotation
July	High Adventure Camp	Venture crew - ages 13 and up
August	Whatum Lake	Intermediate Backpacking



Appendix B - How to Get Started Checklist

Scouts:

☐ BSA Youth Application

Follow link on Troop728 Website - https://my.scouting.org/VES/OnlineReg/1.0.0/?tu=UF-MB-492taa0728 This should take you to a page where they can join or transfer. For a transfer it may ask for a BSAID number. After entering the required information and paying any required membership fees an electronic join request will be sent to Troop 728. If you are transferring and have a current registration with another unit there should be no charge however you will be responsible for keeping your membership active going forward under the new Council/National BSA subscription based model.



Since members will be taking care of their own registration through online registration we will no longer be collecting yearly Troop/membership dues. Instead we will collect a \$50 one time fee at the time of joining to cover part of the joining and material costs.

☐ BSA Medical Form

Anyone attending Troop outings will be required to provide a medical form to the Troop before the outing if they don't have one on file already or if it is expired. Medical forms are good for 1 year from the date signed. Parts A & B are required for any event lasting less than 72 hours (most day/weekend events) and Part C is required for events lasting over 72 hours (summer camp, etc.), part C requires a doctor's signature. The current medical form can be found here

https://filestore.scouting.org/filestore/HealthSafety/pdf/680-001 ABC.pdf

☐ Adult/Family Information Sheet:

We will ask each family to fill out an adult information sheet, there is space for 2 adults to provide their information on one sheet. This information includes things that will be needed for outings and other administrative purposes, this along with the information from the online application allows us to create a member profile for them with Troop 728. Adult Information Collection Form is attached to this email and available on the Troop website, www.Troop728.com

☐ Troop 728 Activity Permission Slip

Follow link on Troop 728 Website

Scout hand carries to each camp out load out and gives to his driver

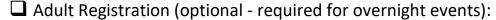
☐ Uniform and Patches

Tan Uniform shirt & patches (cascade pacific council, world crest)

Troop 728 patch provided to scout upon receipt of all paperwork, Patrol patch ordered within patrol Troop 728 will provide a hat and neckerchief specific to Troop 728



Parents:



As per National BSA requirements updated 9/1/2023, all Adults attending any overnight activities are required to be registered with the BSA, complete a background check and online Youth Protection Training (my.scouting.org) (both are part of registration). You can use the same link above to register for membership with Troop 728, if you are already registered with another unit you can use the link to register as a multiple at no additional cost. If you are not yet a member you will need to pay your membership fee at the time of registration, this is a part of the new Council/National BSA subscription based registration program. If you choose to volunteer/participate in a leadership or organizational support role (there are many options) the Troop can reimburse your registration fees back to your youth's Scout Account for use towards future Scouting expenses.

☐ BSA Medical Form

Anyone attending Troop outings will be required to provide a medical form to the Troop before the outing if they don't have one on file already or if it is expired. Medical forms are good for 1 year from the date signed. Parts A & B are required for any event lasting less than 72 hours (most day/weekend events) and Part C is required for events lasting over 72 hours (summer camp, etc.), part C requires a doctor's signature. The current medical form can be found here:

https://filestore.scouting.org/filestore/HealthSafety/pdf/680-001 ABC.pdf

Questions?

join@troop728.com